

RatingsDirect[®]

Santander Consumer Bank AG

Primary Credit Analyst:

Claudio Hantzsche, Frankfurt + 49 693 399 9188; claudio.hantzsche@spglobal.com

Secondary Contacts:

Heiko Verhaag, CFA, FRM, Frankfurt + 49 693 399 9215; heiko.verhaag@spglobal.com Karim Kroll, Frankfurt 6933999169; karim.kroll@spglobal.com

Table Of Contents

.....

Ratings Score Snapshot

Credit Highlights

Outlook

Key Metrics

Anchor: 'bbb+' For Banks Operating Only In Germany

Business Position: Strong But Concentrated Business Model In Historically Volatile Segments Of The German Banking Market

Capital And Earnings: Strong Capitalization, Despite Profit Transfer Agreement

Risk Position: Concentration On Higher Risk And Volatile Market Segments

Funding And Liquidity: Franchise-Based And Online Deposits Accompanied By An Opportunistic Use Of Other Funding Sources

Support: Three-Notches Of Uplift To The SACP

Environmental, Social, And Governance

Table Of Contents (cont.)

Issue Ratings

Resolution Counterparty Ratings (RCRs)

Key Statistics

Related Criteria

Related Research

Santander Consumer Bank AG

Ratings Score Snapshot

Global Scale Ratings

Issuer Credit Rating A/Stable/A-1 Resolution Counterparty Rating A+/--/A-1

SACP: bbb			Support: +3 —		Additional factors: 0		
Anchor	bbb+		ALAC support	0	Issuer credit rating		
Business position	Moderate	-1					
Capital and earnings	Strong	+1	GRE support	0	A/Stable/A-1		
Risk position	Moderate	-1			Population counterparty rating		
Funding	Adequate		Group support	+3	Resolution counterparty rating		
Liquidity	Adequate	0			A+/A-1		
CRA adjustm	CRA adjustment		Sovereign support	0			

ALAC--Additional loss-absorbing capacity. CRA--Comparable ratings analysis. GRE--Government-related entity. ICR--Issuer credit rating. SACP--Stand-alone credit profile.

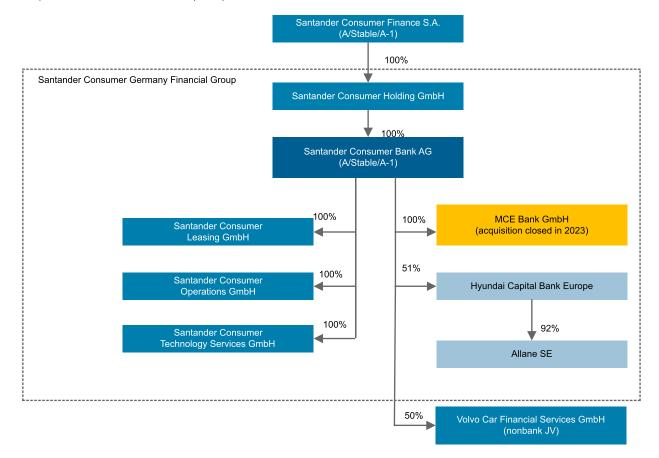
Credit Highlights

Overview							
Key strengths	Key risks						
Strong market share in noncaptive car financing and consumer finance in Germany.	Sectoral concentration on car financing and dependence on respective product demand.						
Continued solid risk-adjusted profitability and sound capitalization.	Structurally more volatile main business segmentsconsumer loans and car financing.						
High granularity of the loan portfolio.	Faster repricing of liabilities than assets can temporarily pressure margins in a rising interest rates environment.						

Chart 1

With Anticipated MCE Bank Acquisition, SCB Remains Captive Partner of Many Non-German Car Producers

Ownership structure and nonconsolidated participations of Santander Consumer Bank AG



Source: S&P Global Ratings.

Copyright © 2023 by Standard & Poor's Financial Services LLC. All rights reserved.

S&P Global Ratings expects Santander Consumer Bank (SCB) to remain a core subsidiary of its parent Santander Consumer Finance (SCF; A/Stable/A-1), and this continues to support the current issuer credit rating (ICR). SCB represents about 30% of SCF's lending volume. SCF's ultimate parent, Banco Santander S.A. (A+/Stable/A-1), concentrates most of its European consumer finance activities in the SCF group but also operates other retail-oriented entities in Europe, such as Openbank. We expect SCB's strategy will remain aligned with Banco Santander's consumer finance strategy and that the German entity would benefit from extraordinary group support if needed.

We view SCB's consumer finance and car financing businesses as structurally cyclical but expect the bank can defend its solid positions in these profitable market segments. SCB's revenue and loan exposures remain concentrated in historically riskier and more volatile segments. However, given its strong position in its niche markets, we believe SCB will be able to defend its sound earnings in German consumer and mobility finance through the cycle. That said, we

also expect that the higher interest rate environment will pose challenges for SCB because interest expenses are likely to rise faster than interest income, thereby decreasing net interest income. We understand that this is partly driven by faster repricing of liabilities than of loans because higher rates, particularly in the important mobility segment, can only gradually be passed on to customers due to contractual obligations. Beyond that, the adjustment of interest conditions for TLTRO utilizations by the European Central Bank (ECB) has had a negative effect on net interest income.

SCB remains appropriately capitalized for the risks it takes. We expect SCB's S&P Global Ratings risk-adjusted capital (RAC) ratio will remain strong at 10%-11% over the next few years. This relative strength is balanced by the, in our view, higher vulnerability of SCB's main segments to macroeconomic swings. SCB's full earnings transfer agreement is sometimes mitigated by the partial reinvestment of those profits back into the bank, depending on the buffer above minimum capital requirements or further strategic investment needs. We understand that the proceeds from the sale of PSA Bank Deutschland GmbH will not be upstreamed to the parent but rather reinvested into organic growth. SCB also announced the acquisition of 100% of the shares of MCE Bank GmbH from Mitsubishi Corporation in November 2022. This gives SCB access to some additional large German car dealers.

We expect funding to remain adequate in a higher interest rate environment. SCB has made extensive use of ECB's TLTRO funding mechanism in recent years. Following the monetary policy turnaround, including the adjustment of TLTRO conditions, we understand SCB plans replace TLTRO by 2024, mostly by raising retail deposits, the securitization of customer receivables, and particularly by re-activating wholesale funding tools that were underutilized in recent years.

Outlook

The outlook on SCB is stable and mirrors that on its Spain-based parent, SCF (A/Stable/A-1). We expect SCB will remain a core subsidiary of SCF, within Santander's resolution perimeter, and would therefore be directly affected by a strengthening or weakening of its parent's credit profile.

Downside scenario

We could downgrade SCB in the next 18-24 months if we downgraded SCF. This could be triggered by a similar action on the ultimate parent, Banco Santander; a downgrade of the Spanish sovereign; or a weakening in Santander's commitment to SCF. In addition, a weakening of SCB's importance to SCF could lead us to lower the rating on SCB, although we view this as a remote possibility over the next 24 months.

Upside scenario

Although unlikely, we could consider upgrading SCB if we were to upgrade SCF, which would in turn stem from an upgrade of Banco Santander and the Spanish sovereign. An upgrade of SCB would also require no weakening of SCF's commitment to SCB and SCB remaining within Santander's resolution perimeter. An improvement in SCB's stand-alone creditworthiness alone would not result in an upgrade.

Key Metrics

Santander Consumer Bank AGKey ratios and forecasts									
	Fiscal year ended Dec. 31								
(%)	2021a	2022a	2023f	2024f	2025f				
Growth in operating revenue	11.4	-6.0	(7.0)-(9.0)	7.0-8.0	6.0-7.0				
Growth in customer loans	-1.3	11.5	(1.0)-1.0	2.0-4.0	5.0-7.0				
Growth in total assets	11.0	-3.5	(3.5)-(4.5)	(1.0)-1.0	2.0-3.0				
Net interest income/average earning assets (NIM)	2.37	2.12	1.70-1.80	1.90-2.00	2.00-2.20				
Cost to income ratio	52.0	56.9	60.0-63.0	57.0-59.0	55.0-57.0				
Return on average common equity	16.1	13.4	8.0-10.0	11.5-12.5	14.0-15.0				
Return on assets	1.0	0.8	0.5-0.6	0.7-0.9	0.8-1.0				
New loan loss provisions/average customer loans	0.54	0.45	0.50-0.60	0.45-0.55	0.40-0.50				
Gross nonperforming assets/customer loans	1.31	1.52	1.75-1.85	1.60-1.70	1.45-1.55				
Risk-adjusted capital ratio	12.7	10.8	10.0-11.0	10.0-11.0	10.0-11.0				

All figures are S&P Global Ratings-adjusted. a--Actual. e--Estimate. f--Forecast. NIM--Net interest margin.

Anchor: 'bbb+' For Banks Operating Only In Germany

Our anchor for a bank operating mainly in Germany is 'bbb+' based on an economic risk score of '2' and an industry risk score of '4'. Both scores have a stable trend.

Our economic risk assessment considers that the German economy has a demonstrated ability to absorb large economic and financial shocks based on its wealth and the government's ample flexibility for countercyclical measures, including substantial fiscal stimulus and additional wide-ranging support.

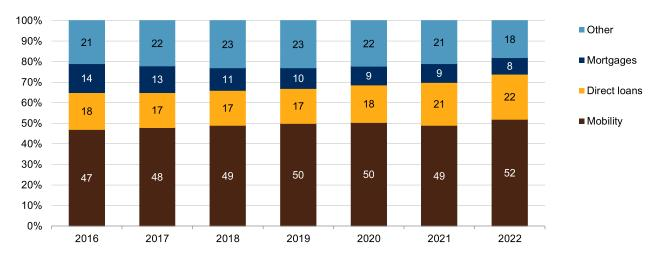
Accordingly, our base-case scenario considers that economic risks for German banks are fairly limited by global standards, as German households, corporates, and public finances should be largely cushioned from the fallout related to geopolitical stresses. The stable economic risk trend signals our expectation that, in addition to economic resilience, improved balance sheets and higher capital buffers provide German banks meaningful buffers against further economic deterioration.

Our industry risk assessment of Germany considers that while the recent inflation-induced jump in interest rates has helped to boost banks' net interest margins for now, we expect high competition to continue to weigh on the sector's longer-term profitability. We believe German banks operate in a highly competitive and structurally overbanked market. While pressure on net interest margins has abated for now, we believe German banks still lag peers in terms of revenue diversification, cost efficiency, and digitalization.

Business Position: Strong But Concentrated Business Model In Historically Volatile Segments Of The German Banking Market

We expect SCB's business model to remain concentrated on cyclical mobility and consumer finance segments (chart 2). In our view, SCB's primary market segments--mobility financing and unsecured consumer lending--are somewhat more susceptible to adverse macroeconomic developments. SCB's strong domestic market share of about 8%-9% in the niche car finance market does not fully compensate for the related business concentration risk. We are sceptical about SCB's plans to diversify its revenue streams by expanding both its mortgage and corporate banking activities, considering the already very strong competition in this market segment in Germany.

Chart 2



Focus on mobility with limited diversification Asset portfoltio by business area, net balances

Source: S&P Global Ratings.

Copyright © 2023 by Standard & Poor's Financial Services LLC. All rights reserved.

While beneficial in the long term, we expect a temporarily negative impact due to the pace of changes to interest rates. We forecast SCB's pretax profit to decline in 2023 because its liabilities are repricing faster than its assets and therefore its interest margins and net interest income are being compressed. However, we expect earnings to converge back to historical levels after the loan book repricing has caught up with the higher costs on the liability side. The bank's cost-to-income ratio should remain at 55%-61%. This compares well with the German market but has the potential for improvement compared with consumer and car financing peers elsewhere. We note SCB has very effectively managed its costs over recent years and we expect it will continue to contain cost increases.

We expect competition in SCB's main market segments to remain stiff. Amid accelerated digitalization, we see barriers to entry into the large and attractive German market as shrinking. This will intensify competition from new entrants with digital platforms. We expect this to be particularly pressing in online-based and unsecured consumer finance business, with increasing competition from Klarna, for example, or other payment providers like PayPal. Big Techs are also offering consumer finance products, leveraging off large customer bases. There is also intragroup competition: Santander's Openbank, for example, started its digital banking offering--including payment accounts, card products, and robo-advisory services--in Germany in 2019. However, we view SCB's position as somewhat protected in its

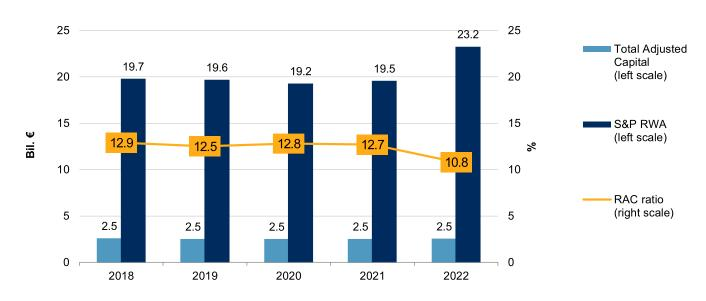
dealer-based car financing segment because of its long-established relationships with both producers and dealers.

Capital And Earnings: Strong Capitalization, Despite Profit Transfer Agreement

We expect SCB's capitalization to remain a strength for its stand-alone creditworthiness. We forecast its S&P Global Ratings RAC ratio to remain 10%-11% over the next two years under our base case (see Key Metrics) after 10.8% at year-end 2022.

While SCB fully upstreams its profits under a profit and loss transfer agreement, its immediate holding company, Santander Consumer Holding GmbH, has some flexibility to reinject these funds back into SCB according to the latter's capital needs. SCB's regulatory capital ratios are solid with a sufficient buffer to the minimum capital requirements. For example, SCB's common equity tier 1 (CET 1) ratio stood at 12.92% as of December 2022, comfortably above the regulatory minimum requirement of 8.84%.

Chart 3



SCB is maintaining strong capitalization despite an uptick in risk-weighted assets Evolution of risk-adjusted capital (RAC) ratio and its components

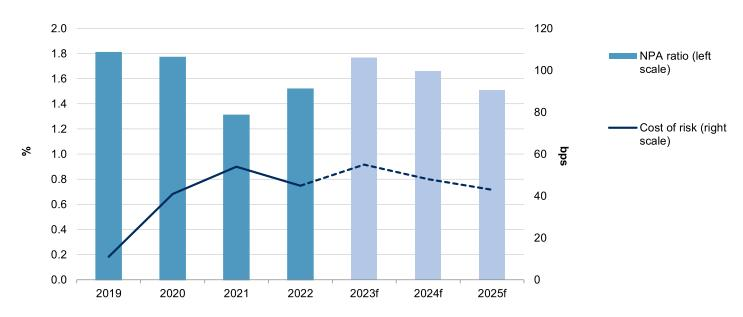
RWA--Risk-weighted assets. Source: S&P Global Ratings. Copyright © 2023 by Standard & Poor's Financial Services LLC. All rights reserved.

We believe SCB's earnings generation, its first line of defense if credit losses increase, will remain solid, thanks to a high share of high-margin lending. We estimate an earnings buffer, which measures the capacity for a bank's pre-provision earnings to cover normalized (annual average through the cycle) losses, at about 140-190 basis points of S&P Global Ratings risk-weighted assets, which is stronger than that of most German retail banks and also compares well globally with other universal or car financing banks.

Risk Position: Concentration On Higher Risk And Volatile Market Segments

SCB's risk profile is a relative weakness compared with larger and better diversified universal banks. We also compare SCB's risk position with consumer finance peers such as Cembra Money Bank or captives like Volkswagen Bank, which are active in similar segments and operate in banking systems with a comparable economic risk. While we recognize SCB's track record of limited losses compared with those of its pure consumer finance peers, we also note a heavy concentration in German consumer finance and motor vehicles financing exposures in its loan book (approximately 75%). In our view, the credit quality of such exposures is inherently more volatile and credit losses may inflate quickly. This is despite still relatively stable nonperforming loans (NPLs) at year-end 2022 of 1.5%. For 2023, we expect a moderate increase in risk costs from 45 to 55 bps and a slight uptick in the NPL ratio (see chart 4).

Chart 4



Moderate increase in cost of risk expected NPA ratio and cost of risk between 2019-2024f

Cost of Risk - New Ioan Ioss provisions / average customer Ioans, NPA - Nonperforming assets, lighter area and dashed line indicate S&P Global Ratings' forecasts. f--Forecast, Source: S&P Global Ratings. Copyright © 2023 by Standard & Poor's Financial Services LLC. All rights reserved.

Despite some moderate growth in problem loans, we expect its self-reported coverage ratio to remain solid at around 80%-100%.

SCB intends to expand its retail mortgage and corporate businesses, but we doubt that this would lead to a material improvement in risk diversification over the next few years. In our view, the loan portfolio will continue to be dominated by car financing and unsecured consumer lending.

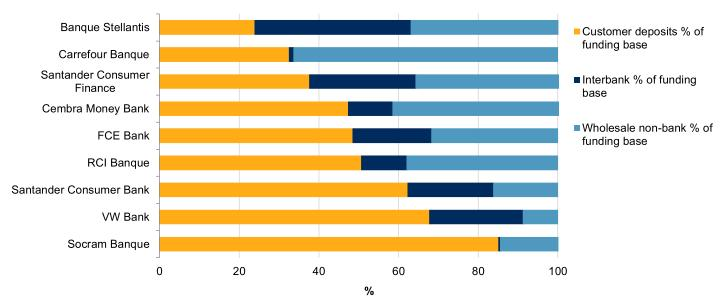
In its new business, SCB is quickly adjusting rates to current market conditions. However, we also understand that the bank bears costs from realizing interest rate risk. This stems from car leasing transactions that were agreed before the interest rate hike but could not be executed due to last year's supply chain bottlenecks.

Funding And Liquidity: Franchise-Based And Online Deposits Accompanied By An Opportunistic Use Of Other Funding Sources

We continue to assess SCB's funding and liquidity profile as neutral factors to our assessment of its stand-alone creditworthiness. This is based on our expectation that the bank will remain largely deposit funded and reduce its retained, non-market ABS funding, while also securing a stable, long-term, and granular investor base.

The stable funding ratio, S&P Global Ratings' measure of available long-term funding relative to long-term funding needs, was 76% in 2022. This is lower than what we see among German peers that often demonstrate ratios comfortably above 100%. We consider this ratio well supported at the current level, benefitting from renewed retail demand for time instead of sight deposits, among other factors. We also acknowledge the diversified funding base, which we view as stronger than its more pure consumer finance-oriented peers and more in line with domestic universal bank peers (chart 5).

Chart 5



Diversified funding base with solid retail franchise Breakdown of funding base as of year-end 2022

Source: S&P Global Ratings.

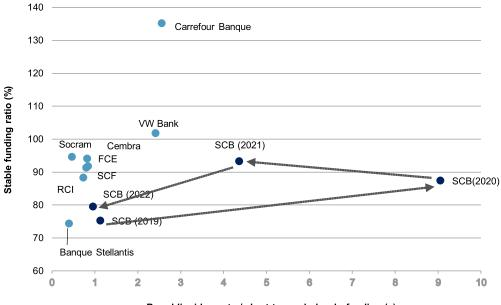
Copyright © 2023 by Standard & Poor's Financial Services LLC. All rights reserved.

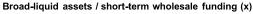
The ratio of broad liquid assets to short-term wholesale (BLAST) funding decreased to about 0.7x in 2022 from 4.4x in 2021. Overall, this significant reduction of liquidity buffers is in line with our expectations (chart 6). Over the past two

years, opportunistic use of the ECB's TLTRO program had improved SCB's funding and liquidity metrics to unprecedented levels and triggered a balance sheet expansion. The adjustment of the conditions for the ECB's TLTRO program has reduced its attractiveness and will contribute to higher interest expenses in 2023. SCB has already reduced its TLTRO utilization to €8.5 billion in 2022 from €10.3 billion in 2021. We understand that SCB will replace the remaining TLTRO funding by increasing its retail deposits as well as through the securitization of customer receivables and wholesale funding. To that effect SCB has already materially increased rates on new and existing customer deposits, to attract additional deposits. We forecast its BLAST ratio to be 1x-2x, broadly in line with historical levels but slightly weaker than peers who have a stronger retail funding franchise.

Chart 6







Socram - Socram Banque, SCF - Santander Consumer Finance, RCI - RCI Banque, FCE - FCE Bank, Cembra - Cembra Money Bank. Source: S&P Global Ratings.

Overall, SCB has a relatively high reliance on securitization. Asset-backed securitizations (ABS) have historically been an important funding vehicle for the bank and it has retained most of them on its own books as available collateral for opportunistic funding from the ECB in recent years.

We view positively SCB's additional liquidity buffers in retained ABS, which we do not acknowledge as liquid assets but believe could be sold if needed (or put up as eligible collateral for additional ECB funding).

We also consider the potential benefits and stability provided by SCB's membership in the Banco Santander group,

although no committed facilities exist as far as we know. The regulatory liquidity coverage ratio was 232% as of year-end 2022 (compared to 520% in 2021), and we expect it will remain sufficiently high above the regulatory minimum.

Support: Three-Notches Of Uplift To The SACP

The long-term rating on SCB is three notches higher than its intrinsic creditworthiness, as reflected in the SACP, because we align the rating with that on its parent, Spain-based Santander Consumer Finance SA. The Spanish consumer finance activities--including the German operations--are part of the same resolution perimeter with a single point of entry at the Banco Santander level. As such, SCB indirectly benefits from additional loss-absorbing capacity (ALAC) of bail-in-able instruments at the Banco Santander level. In our view, this also reduces the default risk of SCB's senior unsecured debt.

Environmental, Social, And Governance

We believe ESG credit factors influence SCB's credit quality similarly to its industry and German peers. We see SCB's main potential risks as stemming from its concentration in the automotive market, which is going through a material transformation. However, we note SCB's strong diversification across different car brands as well as future growth potential in financing electric vehicles. We consider that SCB follows responsible lending practices in its consumer finance activities, such that social risk are in line with peers'. On the governance side, we note that the supervisory board of SCB predominantly comprises the international representatives of Banco Santander and SCB employees, so we view the bank as following the adequate governance standards implemented by the broader Santander Group internationally.

ESG factors have no material influence on our credit rating analysis of Santander Consumer Bank AG.

Issue Ratings

The 'A' ICR incorporates three notches of group support on top of the 'bbb' SACP. We think this group support would also partially flow to SCB's outstanding senior subordinated bond. For the issue rating of 'BBB+', we deduct two notches from the 'A' ICR. One notch reflects the statutory subordination under German law, which makes the plain vanilla senior bond subordinated in liquidation and resolution to other senior claims. We deduct another notch because we believe bail-in-able instruments issued by SCB do not benefit from Banco Santander's ALAC buffers accumulated at the Spanish group level. We assume that the subordinated debt issued at the ultimate parent level would not be used to support the nonpreferred investors of SCB in any future resolution scenario.

BBB+ BBB AA+ AA AA-A+ А BBB-BB+ BΒ BB-B+ В B-A-Resolution RC(+1) counterparty rating Issuer level Group (+3) Issuer credit rating 2b(-1) 1a (-1)

Santander Consumer Bank AG: Notching

Key to notching

	Group stand-alone credit profile
	Issuer credit rating
RC	Resolution counterparty liabilities (senior secured debt)
Group	Group support
1a	Contractual subordination
2b	Other nonpayment or default risk not captured already

Note: The number-letter labels in the table above are in reference to the notching steps we apply to hybrid capital instruments, as detailed in table 2 of our "Hybrid Capital: Methodology And Assumptions" criteria, published on March 2, 2022.

Copyright © 2023 by Standard & Poor's Financial Services LLC. All rights reserved.

Resolution Counterparty Ratings (RCRs)

We have assigned our 'A+/A-1' RCRs to SCB because we assess the resolution regime in Germany as effective and the bank as likely to benefit from bail-in resolution powers being applied to the group if it reaches nonviability.

The RCR is a forward-looking opinion of the relative default risk of certain senior liabilities that may be protected from default through an exemption from bail-in.

Key Statistics

Table 1

Santander Consumer Bank AGKey figures								
	Year-ended Dec. 31							
(Mil. €)	2022	2021	2020	2019	2018			
Adjusted assets	53,449.3	55,398.8	49,892.7	45,861.4	42,840.7			
Customer loans (gross)	32,748.1	29,360.5	29,755.8	30,496.7	30,402.3			
Adjusted common equity	2,482.2	2,468.7	2,458.4	2,459.1	2,536.0			
Operating revenues	1,359.0	1,446.0	1,297.9	1,320.7	1,344.4			
Noninterest expenses	774.0	752.4	779.9	833.1	815.3			
Core earnings	444.1	532.7	393.5	454.2	463.4			

Table 2

Santander Consumer Bank AG--Business position

	Year-ended Dec. 31						
(%)	2022	2021	2020	2019	2018		
Loan market share in country of domicile	0.8	0.8	0.9	1.0	1.0		
Deposit market share in country of domicile	0.6	0.6	0.6	0.6	0.6		
Total revenues from business line (currency in millions)	1,359.0	1,446.0	1,298.0	1,320.7	1,344.4		
Commercial & retail banking/total revenues from business line	100.0	100.0	100.0	100.0	100.0		
Return on average common equity	13.4	16.1	12.3	14.8	15.1		

Table 3

Santander Consumer Bank AG--Capital and earnings

-		31			
(%)	2022	2021	2020	2019	2018
Tier 1 capital ratio	12.9	15.0	14.4	13.0	13.9
S&P Global Ratings' RAC ratio before diversification	10.8	12.7	12.8	12.5	12.9
S&P Global Ratings' RAC ratio after diversification	10.1	11.7	11.9	11.7	12.0
Adjusted common equity/total adjusted capital	100.0	100.0	99.9	99.9	99.9
Net interest income/operating revenues	74.7	72.3	77.8	79.0	84.6
Fee income/operating revenues	12.0	12.6	12.2	11.7	8.2
Market-sensitive income/operating revenues	0.0	0.0	0.0	0.0	(0.3)
Cost to income ratio	56.9	52.0	60.1	63.1	60.6
Preprovision operating income/average assets	1.1	1.3	1.1	1.1	1.2
Core earnings/average managed assets	0.8	1.0	0.8	1.0	1.1

Table 4

Santander Consumer Bank AG--Risk-adjusted capital framework data

(€ 000s)	Exposure*	Basel III RWA	Average Basel III RW(%)	S&P Global Ratings RWA	Average S&P Global Ratings RW (%)
Credit risk					
Government & central banks	4,817,696.1	26.3	0.0	408,242.8	8.5
Of which regional governments and local authorities	259.0	0.0	0.0	9.3	3.6
Institutions and CCPs	6,821,599.9	749,025.0	11.0	1,737,241.1	25.5
Corporate	9,821,959.7	8,565,525.0	87.2	5,900,850.8	60.1
Retail	20,830,123.6	7,413,969.6	35.6	9,686,559.5	46.5
Of which mortgage	2,243,061.7	308,629.9	13.8	453,066.4	20.2
Securitization§	359,978.0	353,625.4	98.2	1,492,486.6	414.6
Other assets†	477,120.6	393,366.9	82.4	475,032.7	99.6
Total credit risk	43,128,477.9	17,475,538.3	40.5	19,700,413.5	45.7
Credit valuation adjustment					
Total credit valuation adjustment		48,633.9		0.0	
Market Risk					
Equity in the banking book	165,900.3	613,822.2	370.0	1,451,616.8	875.0

Table 4

Santander Consumer Bank	AGRisk-adjus	sted capital fra	mework data (o	cont.)	
Trading book market risk		0.0		0.0	
Total market risk		613,822.2		1,451,616.8	
Operational risk					
Total operational risk		1,869,396.4		2,054,055.1	
	Exposure	Basel III RWA	Average Basel II RW (%)	S&P Global Ratings RWA	% of S&P Global Ratings RWA
Diversification adjustments					
RWA before diversification		22,374,000.0		23,206,085.3	100.0
Total Diversification/ Concentration Adjustments				1,662,256.1	7.2
RWA after diversification		22,374,000.0		24,868,341.4	107.2
		Tier 1 capital	Tier 1 ratio (%)	Total adjusted capital	S&P Global Ratings RAC ratio (%)
Capital ratio before adjustments		2,927,566.0	13.1	2,482,194.3	10.8
Capital ratio after adjustments‡		2,927,566.0	13.1	2,482,194.3	10.1

*Exposure at default. §Securitization Exposure includes the securitization tranches deducted from capital in the regulatory framework. †Exposure and S&P Global Ratings' risk-weighted assets for equity in the banking book include minority equity holdings in financial institutions. ‡Adjustments to Tier 1 ratio are additional regulatory requirements (e.g. transitional floor or Pillar 2 add-ons). RWA--Risk-weighted assets. RW--Risk weight. RAC--Risk-adjusted capital. Sources: Company data as of 'Dec. 31 2022', S&P Global Ratings.

Table 5

Santander Consumer Bank AGRisk position								
	Year-ended Dec. 31							
(%)	2022	2021	2020	2019	2018			
Growth in customer loans	11.5	(1.3)	(2.4)	0.3	(3.2)			
Total diversification adjustment/S&P Global Ratings' RWA before diversification	7.2	8.6	7.3	7.3	6.9			
Total managed assets/adjusted common equity (x)	21.6	22.5	20.4	18.7	17.0			
New loan loss provisions/average customer loans	0.5	0.5	0.4	0.1	0.2			
Gross nonperforming assets/customer loans + other real estate owned	1.5	1.3	1.8	1.8	1.9			
Loan loss reserves/gross nonperforming assets	141.4	130.8	102.1	96.9	94.6			

Table 6

Santander Consumer Bank AG--Funding and liquidity

	Year-ended Dec. 31						
(%)	2022	2021	2020	2019	2018		
Core deposits/funding base	62.4	57.5	63.7	71.8	73.7		
Customer loans (net)/customer deposits	126.9	123.4	128.3	129.3	131.4		
Long-term funding ratio	86.5	94.1	98.2	89.4	90.3		
Stable funding ratio	76.4	93.2	87.4	75.2	77.5		
Short-term wholesale funding/funding base	14.6	6.3	1.9	11.6	10.6		
Regulatory net stable funding ratio	106.8	N/A	N/A	N/A	N/A		
Broad liquid assets/short-term wholesale funding (x)	0.7	4.4	9.1	1.1	1.1		
Broad liquid assets/total assets	7.9	20.2	12.6	9.1	8.6		

Table 6

Santander Consumer Bank AG--Funding and liquidity (cont.)

Year-ended Dec. 31					
(%)	2022	2021	2020	2019	2018
Broad liquid assets/customer deposits	16.7	48.1	27.7	18.2	16.3
Net broad liquid assets/short-term customer deposits	(7.0)	40.2	28.1	2.5	2.1
Regulatory liquidity coverage ratio (LCR) (x)	231.7	519.6	N/A	N/A	N/A
Short-term wholesale funding/total wholesale funding	38.8	14.8	5.4	41.0	40.5
Narrow liquid assets/3-month wholesale funding (x)	7.2	31.6	30.0	31.6	3.7

N/A--Not applicable.

Santander Consumer Bank AGRating component sco	ores
Issuer Credit Rating	A/Stable/A-1
SACP	bbł
Anchor	bbb+
Economic risk	2
Industry risk	4
Business position	Moderate
Capital and earnings	Strong
Risk position	Moderate
Funding	Adequate
Liquidity	Adequate
Comparable ratings analysis	(
Support	+3
ALAC support	(
GRE support	(
Group support	+3
Sovereign support	(
Additional factors	(

ALAC--Additional loss-absorbing capacity. GRE--Government-related entity. SACP--Stand-alone credit profile.

Related Criteria

- Criteria | Financial Institutions | Banks: Banking Industry Country Risk Assessment Methodology And Assumptions
 , Dec. 9, 2021
- Criteria | Financial Institutions | General: Financial Institutions Rating Methodology , Dec. 9, 2021
- General Criteria: Environmental, Social, And Governance Principles In Credit Ratings, Oct. 10, 2021
- General Criteria: Group Rating Methodology, July 1, 2019
- Criteria | Financial Institutions | General: Risk-Adjusted Capital Framework Methodology , July 20, 2017
- General Criteria: Methodology For Linking Long-Term And Short-Term Ratings , April 7, 2017
- General Criteria: Principles Of Credit Ratings , Feb. 16, 2011

Related Research

• Banking Industry Country Risk Assessment: Germany; June 06, 2023

Ratings Detail (As Of August 8, 2023)*	
Santander Consumer Bank AG	
Issuer Credit Rating A/Stable/A-1	
Resolution Counterparty Rating A+//A-1	
Commercial Paper A-1	
Senior Unsecured A	
Issuer Credit Ratings History	
22-Mar-2022 A/Stable/A-1	
16-Dec-2021 A/Negative/A-1	
24-Jun-2021 A-/Stable/A-2	
29-Apr-2020 A-/Negative/A-2	
Sovereign Rating	
Germany AAA/Stable/A-1+	
Related Entities	
Banco Santander (Brasil) S.A.	
Issuer Credit Rating BB-/Positive/B	
Brazil National Scale brAAA/Stable/brA-1+	
Banco Santander-Chile S.A.	
Issuer Credit Rating A-/Stable/A-2	
Commercial Paper	
Foreign Currency A-2	
Senior Unsecured A-	
Banco Santander S.A.	
Issuer Credit Rating A+/Stable/A-1	
Resolution Counterparty Rating AA-//A-1+	
Commercial Paper	
Foreign Currency A-1	
Senior Subordinated A-	
Banco Santander SA (London Branch)	
Certificate Of Deposit	
Local Currency A-1	
Banco Santander S.A. (New York Branch)	
Commercial Paper	
Local Currency A-1	
Banco Santander Totta S.A.	
Issuer Credit Rating BBB+/Stable/A-2	
Resolution Counterparty Rating BBB+//A-2	
Senior Unsecured BBB+	
Banque Stellantis France	
Issuer Credit Rating BBB+/Stable/A-2	

Senior UnsecuredBBB+Satarder Bank, NA.Issuer Credit RatingA-/Stable/A-2Senior UnsecuredAShort-Term DebtA-2SubordinatedBBB+Satander Consumer Finance S.A.Issuer Credit RatingA/Stable/A-1Resolution Counterparty RatingA/stable/A-1Commercial PaperA-1Isoci CurrencyA-1Senior UnsecuredBBB+Senior UnsecuredASenior UnsecuredBBB+Senior UnsecuredA-1SobordinatedBBB+Senior UnsecuredA-1SubordinatedBBBSenior UnsecuredA-1Senior UnsecuredA-1Senior UnsecuredBBB-Senior UnsecuredBBBSenior UnsecuredBBBSenior UnsecuredA-/Stable/A-2Resolution Counterparty RatingA-/Stable/A-2Senior UnsecuredBBB+Sattader Financial Services PLCIssuer Credit RatingIssuer Credit RatingBBB+Senior UnsecuredBBB+Senior UnsecuredBBB+Senior UnsecuredBBB-Senior UnsecuredBBB-Short-Term DebtA-2SubordinatedBB-Short-Term DebtA-2SubordinatedBB-Short-Term DebtA-2SubordinatedBB-Short-Term DebtA-1SubordinatedBB-Short-Term DebtA-1SubordinatedBB-Short-Term Debt <th>Ratings Detail (As Of August 8, 2023)*(cont.)</th> <th></th>	Ratings Detail (As Of August 8, 2023)*(cont.)	
Issuer Credit RatingA./Stable/A-2Senior UnsecuredA-Short-Term DebtBB+SubordinatedBB+Satter Consumer Finance S.A.//Stable/A-1Resolution Counterparty RatingA/Stable/A-1Commercial PaperLocal CurrencyA-1Senior SubordinatedBBB+Senior UnsecuredASontor UnsecuredA-1Sontor UnsecuredBBB+Senior SubordinatedBBB+Senior UnsecuredA-1SubordinatedBBB+SubordinatedBBBSenior UnsecuredA-1SubordinatedBBB+Sont-Term DebtA-1SubordinatedBBB+SubordinatedBBB+SubordinatedBBB+SubordinatedBBB+SubordinatedBBB+/Stable/A-2Issuer Credit RatingBBB+/Stable/A-2Senior UnsecuredBBB+/Stable/A-2SubordinatedBB-SubordinatedBB-SubordinatedBB-SubordinatedBB-SubordinatedBB-SubordinatedBB-SubordinatedA-2SubordinatedA-2SubordinatedA-2SubordinatedA-2SubordinatedBB-SubordinatedA-2SubordinatedBB-SubordinatedBB-SubordinatedA-/-A-1SubordinatedBB+SubordinatedBB+SubordinatedBB+Subord	Senior Unsecured	BBB+
Senior UnsecuredA-Short-Term DebtA-2SubordinatedBBSutatedBBSantader Consumer Finance S.A.Issuer Credit RatingA/Stable/A-1Resolution Counterparty RatingA/+-/A-1Commercial PaperII counterparty RatingA-1Senior UnsecuredBBB+Senior UnsecuredAShort-Term DebtA-1SubordinatedBBB+SubordinatedBBBSubordinatedA-1SubordinatedBBB+SubordinatedA-1SubordinatedA-1SubordinatedBBB+SubordinatedA-/A-1SubordinatedA-/A-1SubordinatedBBH-/Stable/A-2SubordinatedBBB/Stable/A-2SubordinatedBBB/Stable/A-2SubordinatedBBB/Stable/A-2Sumer Credit RatingBB/Stable/A-2SubordinatedBB/Stable/A-2Junior SubordinatedBBSubordinatedBBSubordinatedBBSubordinatedBBSubordinatedBBSubordinatedBBSubordinatedBBSubordinatedBBSubordinatedBBSubordinatedBBSubordinatedBBSubordinatedBBJunior SubordinatedBBJunior SubordinatedBBJunior SubordinatedBBSubordinatedBBSubordinatedBBJunior Subordinated	Santander Bank, N.A.	
Short-Fern DebtA-2SubordinatedBBB+Sattader Consumer Finance S.A.BBB+Issuer Credit RatingA/Stable/A-1Resolution Counterparty RatingA/Stable/A-1Commercial PaperII.ccal CurrencyA-1Senior SubordinatedBBB+Senior SubordinatedBBB+Senior UnsecuredA-1SubordinatedBBBSenior UnsecuredA-1SubordinatedBBBSubordinatedBBBSenior UnsecuredA-1SubordinatedBBBSubordinatedBBBSubordinatedBBBSubordinatedBBBSubordinatedBBBSubordinatedBBBSubordinatedBBBSubordinatedBBBSubordinatedBBBSubordinatedBBBSubordinatedBBBSubordinatedBBB/Stable/A-2Suitor Cunterparty RatingBBB/Stable/A-2Junior SubordinatedBBBSubordinatedBBBSubordinatedBBBSubordinatedBBBSubordinatedBBBSubordinatedSenser Credit RatingSubordinatedA/Stable/A-1SubordinatedBBSubordinatedBBSubordinatedBBSubordinatedBBJunior SubordinatedBBJunior SubordinatedBBJunior SubordinatedBBJunior SubordinatedBBSubordinatedBB <tr< td=""><td>Issuer Credit Rating</td><td>A-/Stable/A-2</td></tr<>	Issuer Credit Rating	A-/Stable/A-2
SubordinatedBBB+Sattader Consumer Finance S.A.Issuer Credit RatingA/Stable/A-1Resolution Counterparty RatingA/Stable/A-1Commercial PaperILocal CurrencyA-1Senior SubordinatedBBB+Senior UnsecuredASenior UnsecuredBBB+Senior UnsecuredASubordinatedBBB+SubordinatedASubordinatedASubordinatedASubordinatedASubordinatedASubordinatedASubordinatedASubordinatedASubordinatedASubordinatedBBSattader Financial Services PLCVIssuer Credit RatingA/-/A-1Resolution Counterparty RatingA/-/A-1SubordinatedBBH-/Stable/A-2Senior UnsecuredBBB+/Stable/A-2SubordinatedBBB-/Stable/A-2Junior SubordinatedBB-SubordinatedBBB-/Stable/A-2SubordinatedBBB-/Stable/A-2SubordinatedBBB-/Stable/A-2SubordinatedBBB-/Stable/A-2SubordinatedBB-SubordinatedBB-SubordinatedBB-SubordinatedBB-SubordinatedBB-SubordinatedBB-Junior SubordinatedBB-Junior SubordinatedBB-SubordinatedBB-SubordinatedBB-SubordinatedBB-Junior Sub	Senior Unsecured	A-
Sartander Consumer Finance S.A.Issuer Credit RatingA/Stable/A-1Resolution Counterparty RatingA/factCommercial PaperA-1Local CurrencyA-1Senior SubordinatedBBB+Senior SubordinatedAShort-Term DebtA-1SubordinatedBBBSubordinatedBBBSubordinatedA-1SubordinatedA-1SubordinatedBBBSattander Financial Services PLC	Short-Term Debt	A-2
Issuer Credit RatingA/Stable/A-1Resolution Counterparty RatingA+//A-1Commercial PaperI <i>Local Currency</i> A-1Senior SubordinatedBBB+1Senior UnsecuredAShort-Term DebtA-1SubordinatedBBBSubordinatedBBBSubordinatedBBBSubordinatedA-1SubordinatedBBBSubordinatedA-1SubordinatedBBBSubordinatedA-/A-1Result Credit RatingA-/A-1Result Credit RatingBBB+/Stable/A-2Senior UnsecuredBBB+/Stable/A-2Senior UnsecuredBBB+/Stable/A-2SubordinatedBBB-/Stable/A-2SubordinatedBBB-/Stable/A-2Suber Credit RatingBBB-/Stable/A-2Suber Credit RatingBBB-/Stable/A-2SubordinatedBB-/Stable/A-2SubordinatedBB-/Stable/A-2SubordinatedBB-/Stable/A-2SubordinatedBB-/Stable/A-2SubordinatedBB-/Stable/A-2SubordinatedBB-/Stable/A-2SubordinatedBB-/Stable/A-2SubordinatedBB-/Stable/A-2SubordinatedBB-/Stable/A-2SubordinatedBB-/Stable/A-2SubordinatedA-/A-1SubordinatedBB-/Stable/A-2SubordinatedBB-/Stable/A-1SubordinatedBB-/Stable/A-1SubordinatedBB-/Stable/A-1SubordinatedBB-/Stable/A-1SubordinatedBB-/Stable/A-1	Subordinated	BBB+
Resolution Counterparty RatingA+/-/A-1Commercial PaperLocal CurrencyLocal CurrencyA-1Senior SubordinatedBBB+Senior UnsecuredAShort-Term DebtA-1SubordinatedBBBSubordinatedBBBSubordinatedBBBSubordinatedA/-/A-1Issuer Credit RatingA/-/A-1Resolution Counterparty RatingA/-/A-1Souter Holdings U.S.A Inc.BB+/Stable/A-2Issuer Credit RatingBBB+/Stable/A-2Senior UnsecuredBBB-/Stable/A-2Junior SubordinatedBB-Souter Holdings PLCBBS/Stable/A-2Issuer Credit RatingBBB/Stable/A-2Senior UnsecuredBB-Souter Credit RatingBBS/Stable/A-2SubordinatedBB-SubordinatedBB-Souter Credit RatingBB-Souter Credit RatingBB-Souter Credit RatingA-2SubordinatedBB-SubordinatedBB-SubordinatedBB+SubordinatedBB+SubordinatedA/Stable/A-1Issuer Credit RatingA/Stable/A-1Resolution Counterparty RatingA/Stable/A-1SubordinatedBBJunior SubordinatedBB+Junior SubordinatedBB+Junior SubordinatedBB+SubordinatedBB+Junior SubordinatedBB+SubordinatedBB+SubordinatedBB+Junior Subordinated <td< td=""><td>Santander Consumer Finance S.A.</td><td></td></td<>	Santander Consumer Finance S.A.	
Commercial PaperLocal CurrencyA-1Senior SubordinatedBBB+Senior UnsecuredAShort-Term DebtA-1SubordinatedBBBSantander Financial Services PLCBBBIssuer Credit RatingA-/Stable/A-2Resolution Counterparty RatingA/-/A-1Santander Holdings U.S.A Inc.BBB+/Stable/A-2Issuer Credit RatingBBB+/Stable/A-2Senior UnsecuredBBB+/Stable/A-2Senior UnsecuredBBB-/Stable/A-2Issuer Credit RatingBBB/Stable/A-2Senior UnsecuredBBBSantander UK Group Holdings PLCBBB/Stable/A-2Issuer Credit RatingBBB/Stable/A-2SubordinatedBB-Senior UnsecuredBBBSubordinatedBB-SubordinatedBBBSubordinatedBBBSubordinatedBBBSubordinatedBBBSubordinatedBB+SubordinatedBB+SubordinatedBB+SubordinatedBB+SubordinatedBB+SubordinatedBB+SubordinatedBBJunior SubordinatedBBJunior SubordinatedBB+Junior SubordinatedBB+Junior SubordinatedBB+Junior SubordinatedBB+Junior SubordinatedBB+Junior SubordinatedBB+Junior SubordinatedBB+SubordinatedBB+Junior SubordinatedBB+Junior Subordinated <td>Issuer Credit Rating</td> <td>A/Stable/A-1</td>	Issuer Credit Rating	A/Stable/A-1
Local CurrencyA-1Senior SubordinatedBBB+Senior UnsecuredAShort-Term DebtA-1SubordinatedBBBSattander Financial Services PLCHIssuer Credit RatingA-/Stable/A-2Resolution Counterparty RatingA-/Stable/A-2Senior UnsecuredBBB+/Stable/A-2Senior UnsecuredBBB+/Stable/A-2Senior UnsecuredBBB+/Stable/A-2Issuer Credit RatingBBB+/Stable/A-2Senior UnsecuredBBB+/Stable/A-2Issuer Credit RatingBBB-/Stable/A-2Senior UnsecuredBBBSenior UnsecuredBBBSont-Term DebtBBBSont-Term DebtA-2SubordinatedBBBSenior UnsecuredA/-2Issuer Credit RatingA/Stable/A-2Senior UnsecuredBBBSenior UnsecuredBBBSont-Term DebtA-2SubordinatedBASuer Credit RatingA/Stable/A-1Resolution Counterparty RatingA/Stable/A-1Junior SubordinatedBBJunior SubordinatedBB+Junior SubordinatedBB+	Resolution Counterparty Rating	A+//A-1
Senior SubordinatedBBB+Senior UnsecuredAShort-Term DebtA-1SubordinatedBBBSattander Financial Services PLCIIssuer Credit RatingA-/Stable/A-2Resolution Counterparty RatingA-/Stable/A-2Senior UnsecuredBBB+/Stable/A-2Senior UnsecuredBBB+/Stable/A-2Senior UnsecuredBBB+/Stable/A-2Issuer Credit RatingBBB+/Stable/A-2Senior UnsecuredBBBSontor UnsecuredBBBSontor UnsecuredBBBSontor UnsecuredBBBSontor UnsecuredBBBSontor UnsecuredBBBSontor UnsecuredBBBSontor UnsecuredBBBSontor UnsecuredBBBSontor UnsecuredA-2Issuer Credit RatingA/ASontor UnsecuredBBBSontor UnsecuredBABSontor UnsecuredBBBSontor Term DebtA-2SubordinatedA/Stable/A-1Issuer Credit RatingA/Stable/A-1Issuer Credit RatingA/Stable/A-1Issuer Credit RatingA/Stable/A-1Junior SubordinatedBBJunior SubordinatedBBJunior SubordinatedBBJunior SubordinatedBBSontor SocuredBBJunior SubordinatedBBJunior SubordinatedBBJunior SubordinatedBBSocuredBBSocuredBBSocuredBBSocured <t< td=""><td>Commercial Paper</td><td></td></t<>	Commercial Paper	
Senior UnsecuredAShort-Term DebtA-1SubordinatedBBBSubordinatedBBBSantander Financial Services PLCA-/Stable/A-2Issuer Credit RatingA/-/A-1Resolution Counterparty RatingBBB+/Stable/A-2Santander Holdings U.S.A Inc.BBB+/Stable/A-2Issuer Credit RatingBBB+/Stable/A-2Senior UnsecuredBBB+Santander UK Group Holdings PLCIssuer Credit RatingJunior SubordinatedBBB/Stable/A-2Short-Term DebtA-2SubordinatedBB+Short-Term DebtA-2Issuer Credit RatingA/Stable/A-1SubordinatedBB+Short-Term DebtA-2SubordinatedBH+Insuer Credit RatingA/Stable/A-1Issuer Credit RatingA/Stable/A-1SubordinatedBB+Junior SubordinatedBB+Issuer Credit RatingA/Stable/A-1Issuer Credit RatingA/Stable/A-1Issuer Credit RatingBB+Issuer Credit RatingBB+ <td< td=""><td>Local Currency</td><td>A-1</td></td<>	Local Currency	A-1
Short-Term DebtA-1SubordinatedBBBSubordinatedBBBSantander Financial Services PLCIssuer Credit RatingA-/Stable/A-2Resolution Counterparty RatingA/-/A-1Santander Holdings U.S.A Inc.BBB+/Stable/A-2Issuer Credit RatingBBB+/Stable/A-2Senior UnsecuredBBB+Santander UK Group Holdings PLCIssuer Credit RatingBBB/Stable/A-2Junior SubordinatedBB-Senior UnsecuredBBBShort-Term DebtA-2SubordinatedBB+SubordinatedBB+SubordinatedBH+Issuer Credit RatingA/2SubordinatedBB+SubordinatedBB+Junior SubordinatedBB+SubordinatedBB+Junior SubordinatedBB+Junior SubordinatedBB+<	Senior Subordinated	BBB+
SubordinatedBBBSatander Financial Services PLCIssuer Credit RatingA-/Stable/A-2Resolution Counterparty RatingA//A-1Satander Holdings U.S.A Inc.BBB+/Stable/A-2Issuer Credit RatingBBB+/Stable/A-2Senior UnsecuredBBB+Jatander UK Group Holdings PLCBBB+Issuer Credit RatingBBB/Stable/A-2Issuer Credit RatingBBB/Stable/A-2Junior SubordinatedBB-Senior UnsecuredBBBShort-Term DebtA-2Issuer Credit RatingBB+Issuer Credit RatingBB+SubordinatedBB+SubordinatedBB+Junior SubordinatedBB+Issuer Credit RatingA/Stable/A-1Issuer Credit RatingA/Stable/A-1Issuer Credit RatingBB+Issuer Cred	Senior Unsecured	A
Santander Financial Services PLCIssuer Credit RatingA-/Stable/A-2Resolution Counterparty RatingA/-/A-1Santander Holdings U.S.A Inc.BBB+/Stable/A-2Issuer Credit RatingBBB+/Stable/A-2Senior UnsecuredBBB+/Stable/A-2Issuer Credit RatingBBB-Suber Credit RatingBBB/Stable/A-2Issuer Credit RatingBBB/Stable/A-2Junior SubordinatedBBBSont-Term DebtBBBShort-Term DebtA-2Issuer Credit RatingBB+SubordinatedBB+SubordinatedBB+Junior SubordinatedA/-/A-1Issuer Credit RatingA/Stable/A-1Issuer Credit RatingA/Stable/A-1Issuer Credit RatingBB+SubordinatedBB+Issuer Credit RatingBB+Issuer C	Short-Term Debt	A-1
Issuer Credit RatingA-/Stable/A-2Resolution Counterparty RatingA/-/A-1Santander Holdings U.S.A Inc.BBB+/Stable/A-2Issuer Credit RatingBBB+/Stable/A-2Senior UnsecuredBBB+/Stable/A-2Santander UK Group Holdings PLCBBBIssuer Credit RatingBBB/Stable/A-2Junior SubordinatedBBBSenior UnsecuredBBBSenior UnsecuredBBBSont-Term DebtA-2SubordinatedBB+Short-Term DebtA-2SubordinatedBB+Senior UK PLCIssuer Credit RatingIssuer Credit RatingA/Stable/A-1Resolution Counterparty RatingA/Stable/A-1Junior SubordinatedBBJunior SubordinatedBBJunior SubordinatedBBJunior SubordinatedBBJunior SubordinatedBBJunior SubordinatedBBJunior SubordinatedBBSenior SecuredAA/Stable	Subordinated	BBB
Resolution Counterparty RatingA//A-1Statader Holdings U.S.A Inc.BBB+/Stable/A-2Issuer Credit RatingBBB+/Stable/A-2Senior UnsecuredBBB+Satander UK Group Holdings PLCBBB-/Stable/A-2Issuer Credit RatingBBB/Stable/A-2Junior SubordinatedBBB/Stable/A-2Senior UnsecuredBBB-/Stable/A-2Short-Term DebtBBBSubordinatedBB-SubordinatedBB-SubordinatedBB-SubordinatedBB-Junior SubordinatedA-2Issuer Credit RatingA/Stable/A-1Resolution Counterparty RatingA/Stable/A-1Junior SubordinatedBB-Junior SubordinatedBB+Junior SubordinatedBB+Preference StockBBSenior SecuredAA/Stable	Santander Financial Services PLC	
Santander Holdings U.S.A Inc.Issuer Credit RatingBBB+/Stable/A-2Senior UnsecuredBBB+Santander UK Group Holdings PLCIssuer Credit RatingBBB/Stable/A-2Junior SubordinatedBB-Senior UnsecuredBBBSenior UnsecuredBBBShort-Term DebtA-2SubordinatedBB+SubordinatedBB+SubordinatedBB+SubordinatedBB+SubordinatedBB+Junior SubordinatedA-2Junior SubordinatedBB+Junior SubordinatedA/Stable/A-1Resolution Counterparty RatingA/Stable/A-1Junior SubordinatedBBJunior SubordinatedBB+Preference StockBBSenior SecuredAAA/Stable	Issuer Credit Rating	A-/Stable/A-2
Issuer Credit RatingBBB+/Stable/A-2Senior UnsecuredBBB+Sattander UK Group Holdings PLCBBB+Issuer Credit RatingBBB/Stable/A-2Junior SubordinatedBB-Senior UnsecuredBBBShort-Term DebtA-2SubordinatedBB+SubordinatedBB+SubordinatedBB+SubordinatedBB+SubordinatedBB+SubordinatedBB+Junior SubordinatedBB+Junior SubordinatedA/Stable/A-1Issuer Credit RatingA/Stable/A-1Issuer Credit RatingA/Stable/A-1Inoir SubordinatedBBJunior SubordinatedBB+Preference StockBB+Senior SecuredAAA/Stable	Resolution Counterparty Rating	A//A-1
Senior UnsecuredBBB+Santander UK Group Holdings PLCBBB-Issuer Credit RatingBBB/Stable/A-2Junior SubordinatedBB-Senior UnsecuredBBBShort-Term DebtA-2SubordinatedBB+SubordinatedBB+SubordinatedA-2SubordinatedBB+Junior SubordinatedA-2Junior SubordinatedB+Junior SubordinatedA/Stable/A-1Issuer Credit RatingA/Stable/A-1Resolution Counterparty RatingA+//A-1Junior SubordinatedBBJunior SubordinatedBB+Preference StockBBSenior SecuredAAA/Stable	Santander Holdings U.S.A Inc.	
Santander UK Group Holdings PLCIssuer Credit RatingBBB/Stable/A-2Junior SubordinatedBB-Senior UnsecuredBBBShort-Term DebtA-2SubordinatedBB+Santander UK PLCBB+Issuer Credit RatingA/Stable/A-1Resolution Counterparty RatingA+//A-1Junior SubordinatedBBJunior SubordinatedBB+Preference StockBBSenior SecuredAA/Stable	Issuer Credit Rating	BBB+/Stable/A-2
Issuer Credit RatingBBB/Stable/A-2Junior SubordinatedBB-Senior UnsecuredBBBShort-Term DebtA-2SubordinatedBB+SubordinatedBB+Santander UK PLCVIssuer Credit RatingA/Stable/A-1Resolution Counterparty RatingA/Stable/A-1Junior SubordinatedBBJunior SubordinatedBB+Preference StockBBSenior SecuredAA/Stable	Senior Unsecured	BBB+
Junior SubordinatedBB-Senior UnsecuredBBBShort-Term DebtA-2SubordinatedBB+SubordinatedBB+Santander UK PLCVIssuer Credit RatingA/Stable/A-1Resolution Counterparty RatingA+//A-1Junior SubordinatedBBJunior SubordinatedBBPreference StockBBSenior SecuredAA/Stable	Santander UK Group Holdings PLC	
Senior UnsecuredBBBShort-Term DebtA-2SubordinatedBB+Subordinated UK PLCJunior Credit RatingResolution Counterparty RatingA/Stable/A-1Junior SubordinatedBBJunior SubordinatedBB+Preference StockBBSenior SecuredAA/Stable	Issuer Credit Rating	BBB/Stable/A-2
Short-Term DebtA-2SubordinatedBB+Santander UK PLCJusier Credit RatingResolution Counterparty RatingA/Stable/A-1Junior SubordinatedBBJunior SubordinatedBB+Preference StockBBSenior SecuredAA/Stable	Junior Subordinated	BB-
SubordinatedBB+Santander UK PLCIssuer Credit RatingA/Stable/A-1Resolution Counterparty RatingA+//A-1Junior SubordinatedBBJunior SubordinatedBB+Preference StockBBSenior SecuredAA/Stable	Senior Unsecured	BBB
Santander UK PLCIssuer Credit RatingA/Stable/A-1Resolution Counterparty RatingA+//A-1Junior SubordinatedBBJunior SubordinatedBB+Preference StockBBSenior SecuredAA/Stable	Short-Term Debt	A-2
Issuer Credit RatingA/Stable/A-1Resolution Counterparty RatingA+//A-1Junior SubordinatedBBJunior SubordinatedBB+Preference StockBBSenior SecuredAA/Stable	Subordinated	BB+
Resolution Counterparty RatingA+//A-1Junior SubordinatedBBJunior SubordinatedBB+Preference StockBBSenior SecuredAAA/Stable	Santander UK PLC	
Junior SubordinatedBBJunior SubordinatedBB+Preference StockBBSenior SecuredAAA/Stable	Issuer Credit Rating	A/Stable/A-1
Junior SubordinatedBB+Preference StockBBSenior SecuredAAA/Stable	Resolution Counterparty Rating	A+//A-1
Preference StockBBSenior SecuredAAA/Stable	Junior Subordinated	BB
Senior Secured AAA/Stable	Junior Subordinated	BB+
	Preference Stock	BB
Senior Unsecured A-1	Senior Secured	AAA/Stable
	Senior Unsecured	A-1

*Unless otherwise noted, all ratings in this report are global scale ratings. S&P Global Ratings' credit ratings on the global scale are comparable across countries. S&P Global Ratings' credit ratings on a national scale are relative to obligors or obligations within that specific country. Issue and debt ratings could include debt guaranteed by another entity, and rated debt that an entity guarantees.

Copyright © 2023 by Standard & Poor's Financial Services LLC. All rights reserved.

No content (including ratings, credit-related analyses and data, valuations, model, software or other application or output therefrom) or any part thereof (Content) may be modified, reverse engineered, reproduced or distributed in any form by any means, or stored in a database or retrieval system, without the prior written permission of Standard & Poor's Financial Services LLC or its affiliates (collectively, S&P). The Content shall not be used for any unlawful or unauthorized purposes. S&P and any third-party providers, as well as their directors, officers, shareholders, employees or agents (collectively S&P Parties) do not guarantee the accuracy, completeness, timeliness or availability of the Content. S&P Parties are not responsible for any errors or omissions (negligent or otherwise), regardless of the cause, for the results obtained from the use of the Content, or for the security or maintenance of any data input by the user. The Content is provided on an "as is" basis. S&P PARTIES DISCLAIM ANY AND ALL EXPRESS OR IMPLIED WARRANTIES, INCLUDING, BUT NOT LIMITED TO, ANY WARRANTIES OF MERCHANTABILITY OR FITNESS FOR A PARTICULAR PURPOSE OR USE, FREEDOM FROM BUGS, SOFTWARE ERRORS OR DEFECTS, THAT THE CONTENT'S FUNCTIONING WILL BE UNINTERRUPTED OR THAT THE CONTENT WILL OPERATE WITH ANY SOFTWARE CONFIGURATION. In no event shall S&P Parties be liable to any party for any direct, incidental, exemplary, compensatory, punitive, special or consequential damages, costs, expenses, legal fees, or losses (including, without limitation, lost income or lost profits and opportunity costs or losses caused by negligence) in connection with any use of the Content even if advised of the possibility of such damages.

Credit-related and other analyses, including ratings, and statements in the Content are statements of opinion as of the date they are expressed and not statements of fact. S&P's opinions, analyses and rating acknowledgment decisions (described below) are not recommendations to purchase, hold, or sell any securities or to make any investment decisions, and do not address the suitability of any security. S&P assumes no obligation to update the Content following publication in any form or format. The Content should not be relied on and is not a substitute for the skill, judgment and experience of the user, its management, employees, advisors and/or clients when making investment and other business decisions. S&P does not act as a fiduciary or an investment advisor except where registered as such. While S&P has obtained information from sources it believes to be reliable, S&P does not perform an audit and undertakes no duty of due diligence or independent verification of any information it receives. Ratingrelated publications may be published for a variety of reasons that are not necessarily dependent on action by rating committees, including, but not limited to, the publication of a periodic update on a credit rating and related analyses.

To the extent that regulatory authorities allow a rating agency to acknowledge in one jurisdiction a rating issued in another jurisdiction for certain regulatory purposes, S&P reserves the right to assign, withdraw or suspend such acknowledgment at any time and in its sole discretion. S&P Parties disclaim any duty whatsoever arising out of the assignment, withdrawal or suspension of an acknowledgment as well as any liability for any damage alleged to have been suffered on account thereof.

S&P keeps certain activities of its business units separate from each other in order to preserve the independence and objectivity of their respective activities. As a result, certain business units of S&P may have information that is not available to other S&P business units. S&P has established policies and procedures to maintain the confidentiality of certain non-public information received in connection with each analytical process.

S&P may receive compensation for its ratings and certain analyses, normally from issuers or underwriters of securities or from obligors. S&P reserves the right to disseminate its opinions and analyses. S&P's public ratings and analyses are made available on its Web sites, www.standardandpoors.com (free of charge), and www.ratingsdirect.com (subscription), and may be distributed through other means, including via S&P publications and third-party redistributors. Additional information about our ratings fees is available at www.standardandpoors.com/usratingsfees.

STANDARD & POOR'S, S&P and RATINGSDIRECT are registered trademarks of Standard & Poor's Financial Services LLC.